

NIH Public Access

Author Manuscript

J Exp Psychol Hum Percept Perform. Author manuscript; available in PMC 2015 December 01

Published in final edited form as:

J Exp Psychol Hum Percept Perform. 2014 December ; 40(6): 2179–2197. doi:10.1037/a0037677.

It Takes Time to Prime: Semantic Priming in the Ocular Lexical Decision Task

Renske S. Hoedemaker and Peter C. Gordon

Department of Psychology, University of North Carolina at Chapel Hill

Abstract

Two eve-tracking experiments were conducted in which the manual response mode typically used in lexical decision tasks (LDT) was replaced with an eve-movement response through a sequence of three words. This ocular LDT combines the explicit control of task goals found in LDTs with the highly practiced ocular response used in reading text. In Experiment 1, forward saccades indicated an affirmative LD on each word in the triplet. In Experiment 2, LD responses were delayed until all three letter strings had been read. The goal of the study was to evaluate the contribution of task goals and response mode to semantic priming. Semantic priming is very robust in tasks that involve recognition of words in isolation, such as LDT, while limited during text reading as measured using eye movements. Gaze durations in both experiments showed robust semantic priming even though ocular response times were much shorter than manual LDs for the same words in the English Lexicon Project. Ex-Gaussian distribution fits revealed that the priming effect was concentrated in estimates of τ , meaning that priming was most pronounced in the slow tail of the distribution. This pattern shows differential use of the prime information, which may be more heavily recruited in cases where the LD is difficult as indicated by longer response times. Compared to the manual LD responses, ocular LDs provide a more sensitive measure of this task-related influence on word recognition as measured by the LDT.

Keywords

semantic priming; goal-driven processing; response time distributions; lexical decision; eye tracking during word reading

Isolated word recognition tasks are an extremely popular tool for studying language at all levels of processing. In particular, the lexical decision task (LDT) (Meyer & Schvaneveldt, 1971; Rubenstein, Garfield & Millikan, 1970), has become a staple of psycholinguistic research. In addition to its steady growth in popularity as evidence in psychological research, applications now include several mega-studies, such as the English Lexicon Project (ELP) (Balota, et al., 2007) and the Groot Nationaal Onderzoek Taal organized across Flanders and The Netherlands (Brysbaert, Keuleers, Mandera & Stevens, 2013). Studies of the recognition of words presented in isolation and during text reading have yielded highly consistent evidence about many facets of word recognition (Schilling, Rayner

Address correspondence to: Peter C. Gordon, Department of Psychology, CB#3270, University of North Carolina at Chapel Hill, Chapel Hill, NC 27599-3270, pcg@unc.edu.

& Chumbley, 1998), suggesting there is a substantial amount of overlap between the processes required for successful performance on isolated word recognition tasks and the reading of text for comprehension. However, differences in the specific demands made by each task require more detailed understanding before evidence from isolated word recognition studies can be used directly to improve our understanding of word recognition during text reading.

Like other tasks for studying the recognition of isolated words, LDTs impose a specific processing goal while also providing an overt measure (response accuracy) of success in achieving that goal. This direct link between the response and the task goal is an important part of the justification for treating *response time* as a measure of the difficulty of word recognition in an LDT. In contrast, the difficulty of word recognition during sentence reading is typically measured by *gaze duration*, the time that a word is fixated during firstpass reading under circumstances where participants are asked to "read naturally," and the explicit task goal, if any, focuses on the meaning of the sentence or larger text (Inhoff, 1984; Morris, 1994; Rayner, 1998). Consequently, the response of advancing the eyes from one word to the next is based on criteria that cannot be assessed directly, and it is well established that eye movements during reading are shaped by many factors, ranging from the limits of visual acuity and temporal constraints on generating saccades to the dependence of comprehension on the integration of meanings from different parts of a text (Engbert, Nuthmann, Richter & Kliegl, 2005; Gordon, Plummer & Choi, 2013; Rayner & Pollatsek, 1989; Reichle, Rayner & Pollatsek, 2006). As a result, linking eye movements to specific levels of word recognition is model dependent, with models of oculomotor control during reading being a focus of intense interest and debate (Engbert, et al. 2005; Gordon et al. 2013; Rayner & Pollatsek, 1989; Reichle et al. 2006; Reilly & Radach, 2006).

In addition to their important differences with respect to response goals and criteria, LDs and gaze durations for words during reading typically involve measurement of responses made by very different motor systems, with LD times obtained by recording manual button presses (or occasionally vocal responses) and gaze durations obtained by recording eye movements. For skilled readers, the response of moving the eyes from one word to the next during reading is highly practiced. In contrast, isolated word recognition tasks require participants to use a far less practiced response mode together with response mappings that have little connection to natural reading. Response times in manual LD tasks are roughly double the gaze durations observed for the same words during reading (e.g., Balota et al., 2007; Balota & Chumbley, 1984; Inhoff, 1984; McNamara, 2005; Morris, 1994; Rayner, 1998). Given that response times to words in LDTs are strongly influenced by task factors such as type of nonword (Lupker & Pexman, 2010; Stone & Van Orden, 1993), it is likely that processing demands of making an LD account for some portion of the difference between manual LD response times and gaze durations, but the possible contribution of the type of motor response to this difference has not been assessed.

The phenomenon of semantic priming – the facilitation in processing a word when it is preceded by a semantically (or associatively) related word – shows the importance of understanding how experimental observations are influenced by task demands and response mode. Semantic priming is robust in tasks involving the recognition of words in isolation

(LDTs and speeded pronunciation); while there are well-documented boundary conditions on its occurrence (Balota & Lorch, 1986; Forster, 1981; Keefe & Neely, 1990) within those boundaries the effect is very robust (De Groot, 1984; Hutchison, Balota, Cortese & Watson, 2008; McNamara, 2005; McNamara & Altarriba, 1988; Neely, 1977; Shelton & Martin, 1992). Semantic priming effects have been taken to reflect both fundamental mechanisms of retrieval from memory (Masson, 1995; McNamara, 1992; Plaut & Booth, 2000; Ratcliff & McKoon, 1988) and true relations of meaning within the organization of semantic knowledge (McNamara, 2005). Accordingly, semantic priming is a foundational component of many influential models of word recognition, memory retrieval, and general cognitive functioning, such as spreading activation models (Anderson, 1983, 1993; Collins & Loftus, 1975) and distributed network models (Rumelhart & McClelland, 1986; McCrae, de Sa, & Seidenberg, 1997).

Given the prominence of semantic priming research, it is surprising that reading studies using eye tracking have provided only a few demonstrations of semantic priming on gaze durations for words as a function of whether a preceding word in the sentence is semantically related. Further, this effect is heavily constrained by the syntactic structure of the sentence (Carroll & Slowiaczek, 1986; Morris & Folk, 1998), and appears to be easily overridden by message-level factors such as congruity, predictability and presence of discourse context (Camblin, Gordon & Swaab, 2007; Morris, 1994; Tabossi, 1982; Traxler, Foss, Seely, Kaup & Morris, 2000). Morris (1994) observed within-sentence priming effects only in cases where the target word was congruent in the sentence context, even though the lexical context was kept constant. For example, priming on the target word 'mustache' was shown for The gardener talked as the barber trimmed the mustache, but not for The gardener talked to the barber and trimmed the mustache. A strong influence of global discourse coherence over local sentence-based relationships was demonstrated by Camblin, Gordon & Swaab (2007). Eye-tracking measures showed effects of within-sentence lexical association, but only when sentences appeared in isolation or in larger but incoherent discourse contexts (see also Boudewyn, Gordon, Long, Polse & Swaab, 2012 for ERP analyses of congruence and priming during spoken language comprehension). When the same sentences were presented in a coherent larger discourse context, priming effects between semantically related words were strikingly absent.

Semantic priming during text reading has also been studied using two gaze-contingent display techniques, the boundary paradigm (Rayner, 1975) and the fast-priming paradigm (Sereno & Rayner, 1992). The boundary paradigm assesses whether viewing a related word in the parafovea primes foveal processing of a target word. This is done by having a related or unrelated prime word appear in the location of the target word, with the target word appearing only after the eyes cross an invisible boundary at the left edge of the prime/target location. The preponderance of evidence for English is that reading times for the target word are not affected by semantic relatedness of the parafoveal prime (Altarriba, Kambe, Pollatsek, & Rayner, 2001; Rayner, Balota, & Pollatsek, 1986; Rayner & Schotter, in press; Rayner, Schotter & Drieghe, 2014, also see Schotter, Angele & Rayner, 2012 for a review of parafoveal processing effects), with one study demonstrating a significant parafoveal preview benefit for synonyms, but not other types of semantically related preview words

(Schotter, 2013). In the fast-priming paradigm the prime word is presented foveally for 20 to 60 ms before being replaced by the target word. Semantic priming has been found in this paradigm but the effects are surprisingly sensitive to the exact duration of the prime, with one study finding significant fast priming with 30 ms primes but not with primes that were 21, 39, 45, or 60 ms (Sereno & Rayner, 1992), and a second study finding significant fast priming with 32 ms primes but not primes of 29, 35, 38 or 41 ms (Lee, Rayner & Pollatsek, 1999). In a task combining both the boundary-based parafoveal preview manipulation and the fast-priming technique, Hohenstein, Laubrock & Kliegl (2010) found significant parafoveal preview benefit only when parafoveal primes were visible for 125 ms before being replaced with the target word.

In sum, most of the available evidence on semantic priming has been acquired using isolated word recognition paradigms. While semantic priming does occur during sentence reading, the effect is very sensitive to contextual factors when it is assessed by examining how gaze duration on a word is influenced by a semantically related word earlier in the sentence. Moreover, it remains uncertain whether semantic prime-target relations may affect eye movements differently than manual responses.

Although semantic priming effects are most often reported as differences in mean RTs across conditions, such analyses may not always capture the full range of relevant effects (Balota & Yap, 2011). While different types of distribution models may be suitable for capturing RTs, ex-Gaussian distributions have become increasingly popular within psycholinguistics, showing stable results both within and across experiments (Balota, Yap, Cortese & Watson, 2008; Staub & Benatar, 2013), and have been successfully applied to data obtained using isolated word recognition as well as eye tracking during sentence reading (Staub, White, Drieghe, Hollway & Rayner, 2010; Staub & Benatar, 2013). The ex-Gaussian distribution is a convolution of the Gaussian and exponential distributions and can be described by three parameters (Ratcliff, 1979); μ and σ respectively represent the mean and standard deviation of the Gaussian distribution and τ represents the mean and standard deviation of the exponential distribution, reflecting the degree of skew. While mapping distributional parameters to cognitive processes requires additional theoretical and empirical support (Balota & Yap, 2011; Matzke & Wagenmakers, 2009), analyses of ex-Gaussian parameter estimates allow for a qualitative comparison of the effect of different manipulations on the resulting RT distributions.

Balota et al. (2008) demonstrated that the semantic priming effect on lexical decisions is associated with a constant distributional shift, modulating μ but not σ or τ , a pattern that is consistent with interpretation of priming as a head-start or encoding-based effect. In contrast, priming for visually degraded targets was reflected in both μ and τ , indicating that the effect of semantic relatedness across the distribution becomes increasingly more pronounced on slower trials (Balota et al., 2008; Yap, Balota & Tan, 2012). According to Balota et al. (2008), τ -based effects of semantic relatedness reflect an adaptive response to target difficulty: "When the target is degraded, the system uses any available information available to better resolve the target, and hence, one finds the expected increase in effect size across Vincentiles. Consequently, the more difficult items, i.e., those at the slowest Vincentiles, will be associated with more reliance on the prime information (p. 519)." As

such, shifts in τ are considered to reflect a retroactive priming process or process of postlexical checking specifically for the purpose of making a lexical decision (Balota et al., 2008; Neely, 1991; Yap et al., 2012).

However, if such task-based adaptation is a systematic principle of LD performance, it is surprising that its consequences are observed only when target difficulty is due to visual degradation. Presumably, non-degraded targets also vary in difficulty due to word characteristics, such as length and frequency, and this kind of inherent stimulus difficulty might be expected to prompt the flexible recruitment of prime information as well. Using clear targets, it has been found that participants can increase their reliance on prime information when task characteristics highlight the usefulness of the prime, for example by having a high proportion of related trials (e.g., de Groot, 1984; Hutchison, 2007). Further, the interpretation of semantic priming as fully isolated in the encoding stage is inconsistent with the observed differences in the robustness of semantic priming across LDTs and sentence reading. If semantic pre-activation effects on encoding are a general consequence of processing semantically related words, similarly robust effects of semantic relatedness should be observed in both types of tasks. The current experiments aim to distinguish between encoding based and task (or goal) driven contributions to semantic priming by separating task-related effects from those related to the response mode. We replace the manual response mode typically used in an LDT with an eye-movement response through a sequence of three words. This ocular LDT combines the explicit control of task goals found in LDTs with the ocular response mode used in reading text.

The ocular LDTs used here are based on the triplet reading paradigm developed by Brysbaert (1995) for numbers and used recently by Hoedemaker and Gordon (2014) to study encoding of numbers and words. The paradigm involves tracking participants' eye movements while they are presented with triplets of items (numbers or words) on which they must perform some task. A gaze-contingent display technique is used so that each letter string is visible only when it is fixated during first pass reading; this technique prevents parafoveal preview or rereading of the first and middle letter strings, which increases the validity of gaze duration as a measure of lexical encoding. The gaze-contingent display of small sets of words provides a large amount of experimental control within a task that allows the eyes to move in a way that resembles regular reading (see Schroyens, Vitu, Brysbaert & d'Ydewalle, 1999 for a similar technique used to study parafoveal preview benefit). Semantic priming is studied by varying the relatedness of the middle word to the first word. The highly learned nature of the ocular response to word recognition is expected to result in faster performance than is observed for manual responses in comparable tasks (Grainger, O'Regan, Jacobs & Segui, 1989), and in this way should provide a more sensitive measure of the processes involved in word recognition during LDT. Ex-Gaussian distributions are fit to allow for a qualitative comparison of the effect of semantic relatedness on reading times across the RT distribution.

Experiment 1

In Experiment 1 participants were presented with triplets of words and were instructed to move their eyes from one letter string to the next if the letter string was a word; they were

asked to press a button if the letter string was a nonword. Because participants provided LDs on all three words in each triplet, this paradigm resembles a continuous LDT (e.g., McKoon & Ratcliff, 1979; Shelton & Martin, 1992). The experiment had three goals: The first goal was to assess the effect of response mode on LD performance, comparing the times in this ocular LDT to the manual LDT times in the ELP for the same words (Balota et al., 2007). We predicted that the ocular response mode would yield overall faster responses as compared to manual RTs because forward saccades are a very highly practiced response to recognition of visual words. In contrast, we did not expect the ocular response mode to be associated with qualitative differences in lexical processing. For example, low-frequency words should be associated with sequential effects such as frequency spillover and longer times in the ocular LDT just as in the manual LDT. The second goal was to determine whether ocular LDs are influenced by semantic relatedness. Observation of a semantic priming effect for the middle word as a function of its relation to the initial word would demonstrate that ocular LDs, like manual LDs, are sensitive to semantic associations between stimulus words. The third goal was to examine the distribution in time of semanticrelatedness effects in the ocular task by fitting ex-Gaussian distributions to the ocular LD times. For manual LDs, semantic relatedness results in faster response times across the distribution, a pattern that is captured by shifts in the estimates for the ex-Gaussian parameters μ and possibly σ but not τ (Balota et al., 2008; Yap et al., 2013). Observation of this same pattern for ocular LD times would extend evidence that semantic priming is the result of a head start or pre-activation process (Yap et al., 2012) to a case where the baseline times for word recognition are predicted to be much shorter, meaning even (very) short reading times are affected by the presence of a semantically related prime. Alternatively, ex-Gaussian distribution fits may reveal that the effect of semantic relatedness differs over the ocular RT distribution. Systematic differences in τ , reflecting a more pronounced relatedness effect for slower RTs, would provide evidence that semantic priming is sensitive to taskrelated prime-utility even when targets are clear and response times are relatively brief.

Method

Participants—A total of 33 undergraduate students from the University of North Carolina at Chapel Hill participated in this experiment for course credit. All participants were native speakers of English with normal or corrected-to-normal vision and were naïve to the research goals. Data from one participant were excluded from analyses because of very low task accuracy.

Stimuli—The experimental stimuli were presented as triplets of letter strings. Semantic relatedness was manipulated between words in the initial (prime) and middle (target) position of the triplets. These critical prime-target pairs were adapted from Lupker & Pexman (2010, Exp. 4) and consisted of 96 pairs of strongly semantically associated word pairs originally selected from Nelson, McEvoy, and Schreiber's (1998) association norms (mean forward association strength: .62; mean backward association strength: .34). The mean length of the target words was 4.57 letters, the mean orthographic neighborhood size was 7.96 and the mean log frequency per 51 million was 3.56 (Brysbaert & New, 2009). Unrelated prime-target pairs were created by re-pairing each target with a different target's related prime. Thus, each list contained the same prime and target words, varying only the

To create triplets, a word or nonword was added in the final position, so that half of the related and half of the unrelated prime-target pairs were followed by a nonword. The words appearing in the final position were selected from Nelson et al. (1998) and had equivalent mean length and frequency to the prime and target words. In addition to the experimental trials, each list contained 48 trials (20%) with an initial nonword, and 96 trials with an initial filler word and a nonword in the middle position, resulting in a .5 probability of a nonword appearing in the middle position in cases where a word appeared in the initial position. The initial filler words preceding nonwords in the middle position were adopted from Lupker & Pexman (2010, Exp. 4). These primes were selected so that they, like the experimental primes, had a relatively strong associate in the Nelson et al. association norms. Altogether this resulted in 240 trials (96 experimental and 144 filler trials) per list.

The 192 nonwords were selected from three different sources. The 48 standard nonwords from Lupker and Pexman's (2010) Experiment 4 made up 25% of all nonwords in the current experiment. The remaining nonwords were selected from the English Lexicon Project (Balota et al., 2007) (22%) and the ARC nonword database (Rastle, Harrington & Coltheart, 2002) (53%). The nonwords were equivalent to the experimental primes and targets and to the filler words in length and orthographic neighborhood size.

Procedure—An SR EyeLink 1000 was used to record eye movements from the participants' dominant eye, as determined using the Miles or 'hole-in-the-hand' test (Miles, 1930; Roth, Lora & Heilman, 2002). The stimuli appeared in a 20 point monospace font on a 20 inch ViewSonic G225f monitor at a viewing distance of 61 cm with a 120 Hz refresh rate and a 1024×768 display resolution rendering each letter about 11 pixels wide and one degree of visual angle spanning approximately 2.5 characters. Each experimental session started with a 9-point calibration procedure; calibration was checked before each trial and the tracker was recalibrated when necessary. Each session lasted about 20 minutes and the experimenter monitored eye-movements throughout the session.

Participants sat in a well-lit room with a chin and forehead rest minimizing head movements. They were instructed to read the word triplets silently, and for each letter string decide whether it was a word or a nonword. They were instructed to move their eyes as quickly as possible to the next letter string in the triplet each time they decided a letter string was a word. If they decided the string was a nonword, they were to press a button on a handheld console as quickly as possible. This button press ended the trial. If they reached the third and last string in the triplet and judged it to be a word, they were instructed to move their eyes to the bottom center of the screen. In the case of a correct decision, the words "Correct! Please press the button to proceed to the next trial" appeared in this position. If the participants made a forward saccade to the next letter string after deciding correctly that an initial or middle string was a word, the next word appeared without intervening feedback. However, if participants incorrectly pressed the button in response to a word presented in any position, or if they made an incorrect forward saccade from a nonword onto the next

word position, the word "incorrect" was presented in red for 500 ms before the start of the next trial.

After initial calibration, each experimental session started with 10 warm-up trials, which did not contain any of the words used in the experimental list. These warm-up trials were excluded from all analyses. No prime, target, filler primes or nonwords were repeated within a list. All experimental trials were presented in random order in a single block.

Each trial started with a fixation point on the left side of the screen. Once this point was fixated, the next screen appeared containing three masks each consisting of three hash marks. The fixation point and the mask for the initial, middle and final word position were spaced approximately equally along the horizontal axis of the screen, with the center of the first word placed approximately 20 character spaces (8° of visual angle) from the fixation point, and the centers of all three words placed approximately 23 character spaces (9° of visual angle) from each other. Gaze-contingent invisible boundaries were placed approximately 12 character spaces (5° of visual angle) from the center of each word. The gaze contingencies were set up so that each word was unmasked only when the eyes entered its region on the screen from left to right during first pass reading. Once the eyes left its region across the right boundary (thus simultaneously entering the next region and unmasking the next word), the mask reappeared and the word was no longer visible regardless of whether the participant made any regressive eye movements (See Figure 1). This method of stimulus presentation prevented both parafoveal preview and rereading of each word.

Analysis of eye movements—Fixations shorter than 80 ms and within 1 degree of a longer, immediately subsequent fixation were merged with the longer fixation by an automatic procedure in the EyeLink software. Anomalously short display durations due to trigger misfiring were observed on 0.8% of trials, which were excluded from all further analyses. In addition, in some instances display of a word was ended by a blink rather than a saccade. Elimination of affected data resulted in the further exclusion of 0.3% of word responses. Subsequently, fixations that were both shorter than 200 ms and located within 35 pixels (3 character spaces or 1.3° of visual angle) of an invisible boundary (1.2% of all firstpass fixations on regions displaying a word) were removed from the analysis because it was considered very unlikely that any information about the word was gained from these fixations, which were both very short and quite far away from a visible word. In all but five instances, these short and remote fixations were part of a sequence of two or more fixations, suggesting that the removed fixations resulted from mis-targeted saccades that were immediately followed by a corrective saccade. In cases where the small delays in the display change caused a word to be unmasked slightly after the onset of the first fixation on a word, the timestamp of the fixation onset was adjusted to reflect the onset of the word display, excluding any time the participant was fixating the mask rather than the word; the adjustments averaged 11 ms (range 1 - 50 ms). Finally, incorrect responses and responses that were more than three standard deviations above the mean for words in that position were removed from the analyses. Gaze durations that were less than 100 ms were also removed based on the assumption that it is not possible to make a valid lexical decision in such a short amount of time. These criteria led to exclusion of 2% of the accurate word

responses. The same exclusion criteria were used for the nonword key-press reaction times, excluding 1.7% of correct nonword responses.

As participants were instructed to move their eyes to the next word in each triplet only if the current item was a word, *gaze duration* on each word was taken as a measure of both encoding and lexical decision time. Gaze duration is the sum of all first-pass fixation durations on a word and is widely used as a measure of lexical encoding in eye-tracking studies of reading (Inhoff, 1984; Morris, 1994; Rayner, 1998). Due to our use of gazecontingent stimulus presentation, gaze duration in the current experiments was operationally equivalent to the time each word was visible on the screen less the time spent in saccades. More importantly, as discussed below the ocular LDT changes the customary interpretation of gaze duration as a pure measure of word encoding. We also consider three other widely used measures of first-pass reading. First-fixation duration (FFD) is the duration of the first fixation on a word. *Single-fixation duration (SFD)* is the fixation duration for those words that received only one first-pass fixation. Number of first-pass fixations is the number of first-pass fixations on a word. Although results for these measures are reported for completeness, gaze duration will be considered conceptually equivalent to response time in manual LDTs. Reaction time for nonwords was measured as the time from the onset of a word, triggered by the eyes entering the word's region, until the key press indicating the string was recognized as a nonword.

Results

General characteristics of ocular LDT performance—Mean accuracy in the task was 98% for words and 82% for nonwords, while the ELP shows accuracies of 97% and 85%¹ for manual LDTs with these words and nonwords, respectively. For both response modes, there appeared to be a bias toward word as compared nonword responses, with a greater bias seen for the ocular as compared to manual LDT task. Across subjects, accuracy in the ocular task was consistently high for words (range of 91% to 100%) while it was much more variable for nonwords (range of 58% to 95%).

Mean fixation times on critical trials and manual reaction times for nonwords are shown in Table 1. Mean gaze duration was 411 ms (sd = 48 ms) for words in all three positions that were not preceded by a related word (i.e., middle words in the related-prime condition were excluded) as compared to 605 ms (sd = 51) for manual LDs to the same words in the ELP; this difference of 193 ms was highly significant, t(335) = 66.45 p < .001, in a by-items analysis. Mean gaze durations on individual words were correlated with manual response times in the ELP, r = .43, p < .001, R² = .18 (n = 336), a relationship that is likely due to the effect of word frequency on ease of recognition in both tasks. Gaze durations were negatively correlated with SUBTLEX log word frequency, r = -.52, p < .001, R² = .18 (n = 336), a relationship also found for the manual times from the ELP, r = .42, p < .001, R² = .18 (n = 336). The correlation with frequency was marginally stronger for gaze durations than for the manual times from the ELP, z = 1.95, p = .05 by the Fisher z transformation

¹Based on the 54 nonwords in the experiments for which ELP data are available.

J Exp Psychol Hum Percept Perform. Author manuscript; available in PMC 2015 December 01.

(Meng, Rosenthal & Rubin, 1992), though the two studies had similar numbers of observations (approximately 32 observations per word in our task and 34 in the ELP).

Lexical spillover was measured by regressing each subject's gaze duration on the frequency of the preceding word after controlling for variables that could artificially inflate spillover effects. These control variables were: trial number (there was a marginally significant reduction in reading times over the course of the experiment), frequency of the current word (word frequencies for words in related pairs were significantly correlated) and gaze duration on the previous word (there was a significant effect of response rhythm within a trial). Single-sample t-tests for the individual regression slopes showed a significant effect of the preceding word's lexical frequency on gaze duration, so that gaze durations were longer when the word in the previous position was higher frequency², B's: t(31) = 3.18, p < .01, betas t(31) = 3.36, p < .01 (middle position), B's: t(31) = 1.96, p = .06, betas: t(31) = 2.07, p < .05 (final position).

Semantic Priming—Gaze durations on middle words were faster when the preceding word was semantically related than when it was unrelated, $t_1(31) = 4.97$, p < .001; $t_2(95) = 4.95$, p < .001. The same effect was found for single-fixation duration, which comprised an average of 64% of gaze durations on middle words, $t_1(31) = 2.28$, p < .05, $t_2(95) = 2.63 p < .05$ and first-fixation duration, $t_1(31) = 2.29$, p < .05, $t_2(95) = 2.11$, p < .05. Middle words received slightly more first-pass fixations in the unrelated compared to the related condition, a difference that was significant by subjects $t_1(31) = 2.2$, p < .05 but not by items, $t_2(95) = 1.59$, p = .12. Mean number of fixations on the final word showed a reversed trend, with marginally more fixations on final words after a related pair compared to after an unrelated pair, $t_1(31) = -1.94$, p = .06; $t_2(47) = -1.87$, p = .07.

Accuracy for middle words was slightly higher in the related than the unrelated condition, a difference that was not significant by subjects, $t_1(31) = -1.41$, p = .168, but was by items, $t_2(95) = -2.92$, p < .01; this trend should be interpreted with caution as most participants made very few errors responding to words. Gaze durations for final words reversed the effect of association, showing longer times when the first and middle words were a related pair versus an unrelated pair. This effect was marginally significant by subjects but did not reach significance in the by-items analysis, which contains fewer items since half of the triplets containing a critical prime-target pair contained a non-word in the last position $t_1(31) = -2.00$, p = .05; $t_2(47) = -1.61$, p = .11. However, assessment of individual regression slopes in the same model that was used to assess frequency spillover provided additional statistical support for this finding, showing significantly longer gaze durations on the final word when the initial and middle word were a related pair, B's: t(31) = 2.13, p < .05, betas: t(31) = 2.44, p < .05. SFD (58% of gaze durations on final words across subjects) and FFD did not show significant effects of relatedness on the final word, all t's < 1.5.

Ex-Gaussian distribution fit—Following Balota et al. (2008) and Staub & White (2011), we obtained ex-Gaussian parameter estimates for every participant's middle word

²The effect of association assessed in the same regression model remained significant, with shorter gaze durations on the middle word for related pairs, B's: t(31) = -5.81, p < .001, betas: t(31) = -5.94, p < .001.

J Exp Psychol Hum Percept Perform. Author manuscript; available in PMC 2015 December 01.

gaze durations separately for the related and unrelated prime conditions using the QMPE v2.18 program (Cousineau, Brown, & Heathcote, 2004) for quantile maximum likelihood estimation. After exclusion of error trials and trimming outliers as described above, the related and unrelated conditions had average observations per subject of 45.0 and 44.7, respectively. This exceeds the minimum of 40 observations per participant per condition that is recommended by Heathcote, Brown & Mewhort (2004) to ensure reliable ex-Gaussian parameter estimates. Following Heathcote et al. (2002) and White & Staub (2011), the data were divided into the maximum number of quantile bins, so that each quantile bin effectively held a single data point. All fits converged within the 250 iteration limit, and the resulting parameter estimates were used as dependent variables in paired samples t-tests. Mean parameter estimates of μ , σ and τ are shown in Table 2. No effect of relatedness was observed for μ , t(31) =1.28, p = .21, or σ , t(31) = 1.51, p = .14. In contrast, τ was significantly greater by an average of 17 ms in the unrelated as compared to the related condition, t(31) = 3.21, p < .01. FFD did not show a significant effect of relatedness on μ , t(31) = -.45, p = .66, or $\sigma t(31) = .01$, p = 1.00, but there was a numerical trend by which τ was greater (11 ms) in the unrelated compared to the related condition, t(31) = 1.5, p = .14. There were not enough single fixation trials (i.e., there were fewer than the recommended 40 trials per condition for most subjects) to fit ex-Gaussian distributions for SFD.

To assess model fit, empirical Vincentiles were calculated by rank ordering each participant's RTs within a condition, and predicted Vincentile means were calculated based on 20,000 random samples generated from the mean across subjects of the best-fitting ex-Gaussian parameter sets for each condition (White & Staub, 2011). Figure 2 shows a high degree of similarity in the predicted and observed Vincentile means indicating that the model is very accurate. Inspection of Figure 2 also shows that the difference between reading times for unrelated and related words increases across the distribution, such that the priming effect is most pronounced for the slower Vincentiles. Excluding the rather noisy tenth Vincentile, this impression is confirmed by a significant linear interaction between relatedness and Vincentile, F(1,31) = 16.2, p < .001, that shows that the magnitude of the relatedness effect increased from faster to slower Vincentiles. The same procedure was followed for first-fixation duration, with the resulting plot shown in Figure 3. Again, inspection of the plot shows an accurate model fit, as well as an increasing difference between the related and unrelated condition across slower Vincentiles, and a significant linear interaction between the effect of relatedness on first-fixation duration and Vincentile across the first 9 Vincentiles confirms this impression, F(1,31) = 7.5, p < .02. Figure 4 shows observed Vincentile means for SFD by relatedness condition for trials with a single fixation. As discussed above, ex-Gaussian parameters could not be calculated for singlefixation duration due to the smaller number of single-fixation trials. Nonetheless, inspection of the plot and a significant linear interaction between relatedness and Vincentile across the first 9 Vincentiles show that magnitude of the priming effect increases across slower Vincentiles $F(1,29) = 8.1, p < .01^3$.

³This test has fewer degrees of freedom than the other Relatednes*Vincentile ANOVAs because some participants had fewer than 10 single-fixation trials in one or both relatedness conditions, so that Vincentile means could not be computed.

J Exp Psychol Hum Percept Perform. Author manuscript; available in PMC 2015 December 01.

Analysis of the priming effect in relation to the proportion of single- and multiple-fixation trials across Vincentiles shows that the τ -based effect was not due to a higher proportion of multiple fixation trials in slower Vincentiles. As shown in Figure 5, there is an increase in multiple fixation trials as a function of Vincentile, but the difference across Vincentiles in the proportion of multiple-fixation trials as a function of semantic relatedness is not related to the magnitude of semantic priming across Vincentiles. Vincentile analyses of first-fixation and single-fixation duration (see above) provide further evidence that the magnitude of the priming effect increases across Vincentiles even when only first and single fixations are considered.

Discussion

Gaze durations in the ocular LDT were faster than the ELP's manual lexical decisions. Nonetheless, analysis of the condition means did not reveal qualitative differences in word recognition compared to manual LDT. Participants performed the task with word and nonword accuracies similar to those found in the ELP (Balota et al., 2007). Gaze durations showed a reliable semantic priming effect for target words, a facilitative effect of word frequency across word positions, and spillover effects of both frequency and relatedness that are consistent with adoption of a more stringent decision criterion following the processing of an easy word. However, ex-Gaussian distribution fits revealed important differences in how the effect of semantic relatedness was distributed for ocular as compared to manual LDs.

For skilled readers, forward saccades are a highly-practiced response to visual word recognition which results in skilled reading having a very tight link between recognition decisions, response selection and response execution during reading (Engbert et al. 2005; Gordon et al. 2013; Rayner & Pollatsek, 1989; Reichle et al. 2006; Reilly & Radach, 2006).). This tight link is likely the cause of the much faster responses seen in the ocular LDT as compared to the manual LDT. The dependence of ocular LDTs on word frequency is consistent with findings from both manual LDTs and eye tracking during sentence reading. The frequency spillover effect, where ocular response times increased with greater frequency of the preceding word is consistent with the 'first-order sequential effect' found by Perea and Carreiras (2003) where manual lexical decisions to low-frequency words were slower when targets were preceded by unrelated high-frequency words as compared to lowfrequency words. Together with frequency-blocking effects - faster lexical decisions to high-frequency words in pure lists compared to high- and low-frequency mixed lists (Lupker, Brown & Colombo, 1997; Glanzer & Ehrenreich, 1979) - these findings suggest that context-dependent criterion adjustments occur during LD tasks. In contrast, eye tracking during sentence reading tends to yield frequency spillover effects in the opposite direction, with faster first-pass reading times following high- than low-frequency words (Pollatsek, Juhasz, Reichle, Machacek & Rayner, 2008; Rayner & Duffy, 1986). However, two points should be kept in mind when interpreting the frequency spillover effect observed here. First, the opposite patterns of spillover observed in reading depend largely on parafoveal preview of upcoming words, a process made impossible by the present use of a gaze-contingent display procedure. Second, the frequency-spillover effects in the current experiment were found in post hoc regression analyses rather than in a planned manipulation of the frequency

transitions between word pairs. Nonetheless, semantic relatedness was associated with a similar criterion-based spillover effect, such that lexical decisions on the final position were slower following a related pair in the initial and middle positions. Because the relatedness of the initial word pairs was experimentally manipulated, spillover of the semantic relatedness could be assessed without relying on regression techniques to remove the contributions of uncontrolled factors.

Taken together, the frequency and semantic spill-over effects suggest that participants adopted a stricter 'word' criterion after encountering words that were easier to recognize, either by virtue of high frequency or semantic relationship to the prime. Combined with the relatively high accuracy rates, these spillover effects provide evidence that words were fixated until sufficient evidence had been accumulated to make a correct LD response. If forward saccades in the ocular LDT had been executed before reaching the LD criterion, we would expect to see higher nonword error rates, and the need for residual processing of that word during fixation of the next word should have led to spillover effects in the opposite direction.

Fitting the ex-Gaussian distribution revealed several qualitative differences in the effect of semantic relatedness across manual and ocular LD distributions. Our analyses focus on gaze duration as it is the eye-movement measure that is directly comparable to button-press time in a manual LDT. Both gaze duration in the ocular LDT and time in manual LDTs are determined by the response (saccade to the right or button press) that indicates that the letter string has been judged to be a word, while the task goals assign no such significance to first fixation duration or number of fixations. Moreover, first-fixation durations, in cases where a word receives two or more fixations, are less sensitive to lexical factors than are singlefixation durations (O'Regan & Lévy-Schoen, 1987; Vitu & O'Regan, 1995; Reingold, Reichle, Glaholt, and Sheridan, 2012) and ex-Gaussian parameters could not be estimated for single-fixation duration because there were not enough trials with only one fixation. Whereas semantic priming in manual LD distributions takes the form of distributional shifts, reflected by changes in μ (Balota et al., 2008; Yap et al., 2012), ocular LD distributions failed to show such an effect and instead showed a reliable effect of relatedness on τ . This distributional pattern was most pronounced for gaze duration, but first-fixation duration and single-fixation duration showed similar patterns and there was no evidence that the effect on τ depended on differences across relatedness conditions in the proportion of trials receiving multiple fixations. To our knowledge, only one previous study with visually intact targets has found evidence that semantic priming may be driven by changes in τ ; Yap, Tse & Balota (2009) found an effect of semantic relatedness on estimates of τ (in addition to an effect on μ) for low-frequency targets for readers with relatively low vocabulary knowledge when non-words were pseudohomophones. As discussed in the introduction, Yap, Balota and colleagues have interpreted effects on τ as indicating systematic sensitivity to the utility of the prime information, so that priming effects become more pronounced when target processing is slower and presumably more difficult (Balota et al., 2008; Yap et al., 2009; Yap et al., 2012). The more natural response mapping of the ocular LDT, associated with a very tight link between word recognition and execution of the forward saccade, may have allowed for the detection of this effect in the current experiment for readers with a range of vocabularies, visually-intact stimuli and a range of target frequencies.

Because semantic relatedness did not produce a consistent shift in response times across the distribution, Experiment 1 does not provide support for the interpretation (Balota et al., 2008; Yap, Balota & Tan, 2012) of semantic priming effects during LDT as a head start or pre-activation process. However, it would be unwarranted to reject this head-start interpretation based solely on this null result, especially in light of evidence for semantic priming in tasks that do not require an explicit lexical decision, such as sentence reading and speeded naming. For example, it is possible that non-cognitive, oculomotor factors caused some reading times to be very short, leaving no time for any lexical analysis of the fixated word. However, if purely oculomotor factors were the main mechanism driving performance on the ocular LDT, then nonword error rates should be much higher than those observed in the manual LDT, which was not the case. The larger effect of relatedness in the slow end of the response distribution shows that priming was most pronounced for trials on which the LD took longer. While there is no direct evidence that longer trials were associated with the demands of the LD task, the frequency- and relatedness-based spillover effects support the idea that the ocular LD responses reflect task-related behavior. The observation of flexible recruitment of prime information to support task performance on the ocular LDT supports the idea that semantic priming in this task is influenced by task-related processes.

Experiment 2

Forward saccades in the ocular LDT reflect the completion of a lexical decision process (as do key presses for manual LDTs), while forward saccades during sentence reading are not an indication that an explicit task goal has been met. Because there is no direct evidence about the criterion (or criteria) used for executing a forward saccade during sentence reading, interpretation of first-pass reading-time measures as an indication of word recognition is model-dependent (Engbert, et al., 2005; Gordon et al. 2013; Rayner & Pollatsek, 1989; Reichle et al. 1998). Experiment 2 assesses whether semantic priming effects are observed for gaze durations in the ocular LDT under task conditions where eye movements are not directly related to an explicit task goal. These task conditions adapt a nonword counting paradigm used in ERP studies of language processing (e.g., Bentin, Kutas & Hillyard, 1993). In the current experiment, subjects read triplets of letter strings on a gaze-contingent display that contained the same related prime-target pairs and nonwords used in Experiment 1. However, for this experiment the lexical decision response was delayed until all three letter strings had been read, at which point subjects indicated how many nonwords had occurred in the triplet (0, 1, 2 or 3) by making a speeded key press⁴. The delayed response requirement in this *cumulative LDT* separates encoding from response execution and possibly decision-based processes (see Hoedemaker & Gordon, 2014).

Analysis of eye movements during the cumulative LDT focused on three points of interest. First, we assessed differences in word recognition times between the cumulative LDT, the ocular LDT (Experiment 1) and the manual LDT (ELP). We expected gaze duration on the

⁴This paradigm in some ways resembles a List Lexical Decision Task (LLDT), in which six four-letter words are presented simultaneously and the participant's task is to decide whether any nonwords appear in the set (Lewis, Shvartsman & Singh, 2013). However, the LLDT differs from cumulative LDT because in LLDT, lists contain at most one nonword, and key-press responses may be indicated as soon as a nonword has been detected. In addition, LLDT thus far has not been applied to measure the effects of interword relationships on eye movements.

J Exp Psychol Hum Percept Perform. Author manuscript; available in PMC 2015 December 01.

initial and middle words in the cumulative LDT to be shorter than both the ocular and manual LDs, because processes involved in task-based decisions and response selection may be delayed until the eyes have moved past these regions of the triplet. In addition, as gaze duration was no longer conceptually equivalent to response times in manual LDT, effects reflecting criterion adjustments (e.g., frequency spillover) would likely be absent or attenuated. Second, we assessed the role of semantic relatedness on gaze duration. The absence or attenuation of a semantic priming effect on gaze duration would support the idea that eye movements are less sensitive to semantic priming when they do not represent an explicit, task-related response. Third, ex-Gaussian distribution fits were used to assess whether delinking eye movements from response-to-task goals produces qualitative differences in the effect of semantic relatedness across the response-time distribution.

Method

Participants—Thirty-three participants from the University of North Carolina at Chapel Hill participated for course credit. All participants were native English speakers with normal or corrected-to-normal vision and were naïve about the research goals. Data from one participant were excluded due to low accuracy. None of the participants in Experiment 2 had participated in Experiment 1.

Stimuli—Experiment 2 contained the same 96 experimental stimulus triplets as Experiment 1. Again, the targets were distributed across two lists so that each target appeared in each list, with half the targets preceded by a related prime and half by an unrelated prime.

Because the experimental trials were always of the type: word – word – word or word – word – nonword, equal numbers of filler trials containing each of the other possible combinations of words and nonwords were added to each list, so that the conditional probability of a nonword appearing in any of the three word positions was always .5. This resulted in a total of 384 trials per list. The additional nonwords were selected from the English Lexicon Project (Balota et al., 2007), and no words or nonwords were repeated within a list. All trials were presented in random order.

Procedure—The experimental set-up and equipment were the same as in Experiment 1. Participants read the stimulus triplets while their eye movements were monitored. The triplets were presented on the same gaze-contingent display as in Experiment 1. Participants were instructed to read all three words silently. Once they had read the final word, participants indicated how many nonwords in total they had seen in that triplet by a speeded key press, choosing among buttons representing '0,' '1,' '2,' or '3' on a hand-held console. The final letter string remained visible until the response. Participants received accuracy feedback after every trial. The experimental session was preceded by eight warm-up trials containing letter strings that did not appear in the experimental triplets and were excluded from all analyses. Due to the large number of trials, the experiment was divided into two blocks of approximately equal length with a short break between blocks. The entire session lasted about 30 minutes and the experimenter monitored eye-movements throughout the session.

Analysis of eye movements—Eye movements were analyzed as in Experiment 1. Anomalously short display durations due to trigger misfiring led to exclusion of 1.1% of trials. In addition, 0.4% of words appearing in the first or middle position were excluded because the display change was triggered by a blink. Of the remaining fixations 1.1% were both shorter than 200 ms and within 35 pixels from an invisible boundary. As in Experiment 1 such fixations were excluded from further analysis. In all but seven instances, these short and remote fixations were part of a sequence of two or more fixations, suggesting that the removed fixations resulted from mis-targeted saccades that were immediately followed by a corrective saccade. For words requiring onset adjustment due to a delay in the display change, the average change in fixation onset time was 9 ms (range 1 - 180 ms).

Results

Accuracy—Mean accuracy was 88% across all trials, and 92% across the critical trials containing a word in the initial and middle position. Incorrect trials were removed from all further analyses.

Word recognition times—Manual response times more than 3 standard deviations above the overall mean (2%) were removed from the analysis. The same exclusion criteria for word gaze duration were used as in Experiment 1, resulting in the exclusion of 1.9% of all individual word gaze durations on first and middle words for correct trials. Mean fixation times on initial and middle words on critical (containing a related or unrelated word pair) trials are shown Table 3.

Mean gaze duration across all trials was 363 (sd = 50) for words in the first and middle positions, excluding words in the middle positions that had been primed. Direct comparison of mean gaze durations for the 288 words that appeared in both Experiments 1 and 2 showed that gaze durations in Experiment 2 were on average 59 ms faster than in Experiment 1, a difference that was highly significant, t(287) = 20.33, p < .001, in a by-items analysis. Mean gaze durations on individual words in Experiment 2 were correlated with gaze durations in Experiment 1, r = .29, p < .001, $R^2 = .08$ (n = 288). As in Experiment 1, this relationship is likely due to the effect of word frequency on ease of word recognition. Gaze durations in Experiment 2 were negatively correlated with SUBTLEX log word frequency, r = -.39, p < .001, $R^2 = .15$ (n = 384). However, a comparison of the correlations in Experiment 1 and 2 using the Fisher z transformation (Meng, Rosenthal & Rubin, 1992) showed that the correlation with frequency was stronger in Experiment 1 as compared to Experiment 2: z = -4.47, p < .01.

As in Experiment 1, lexical spillover was measured by regressing each subject's gaze duration on the frequency of the preceding word after controlling for trial number, frequency of the current word and gaze duration on the previous word. Single-sample t-tests for the individual regression slopes showed a marginal effect of frequency spillover from the initial to the middle word, in the opposite direction than what was found in Experiment 1. Whereas gaze durations in Experiment 1 were longer when the word in the previous position was higher frequency, gaze durations on the middle word in Experiment 2 were shorter when the word in the initial position was higher frequency⁵, B's: t(31) = -.99, p = .33, betas: t(31) =

-2.04, p = .05. Because the final word always required a key-press response, lexical spillover on gaze durations could not be measured on this position.

Semantic Priming—Reading times on the middle position showed a reliable effect of association, so that gaze durations were shorter when the target was preceded by an associated initial word⁶, $t_1(31) = 4.20$, p < .001; $t_2(95) = 3.05$, p < .01. The same pattern was found for single-fixation duration (on average comprising 69% middle word gaze durations on critical trials across subjects), although the effect was marginally significant, $t_1(31) = 1.75$, p = .09, $t_2(95) = 1.96$ p = .05. First-fixation duration did not show a significant effect of relatedness, $t_1(31) = 1.26$, p = .22, $t_2(95) = 1.39$, p = .17, and there was no difference in mean number of fixations on the middle word across conditions, $t_1(31) = 1.43$, p = .16, $t_2(95) = .8$, p = .40.

Ex-Gaussian analysis—Following the same procedures used in Experiment 1, ex-Gaussian parameter estimates were obtained for each participant's gaze duration on the middle word for both related and unrelated trials. Mean parameter estimates in each condition are displayed in Table 4. After exclusion of error trials and trimming outlier values based on the procedure described above, there was an average of 43.7 observations per subject in the related condition and 42.6 in the unrelated condition. All fits converged within the 250 iteration limit. Quantile-maximum-target relatedness did not have a significant effect on μ , t(31) = 1.32, p = .19 or on σ t(31) = -.47, p = .64. Estimates for τ were an average of 9 ms higher for unrelated trials, resulting in a marginal effect of condition on τ , t(31) = 1.83, p = .08. Gaussian fits for distributions of first-fixation duration did not show a significant effect of relatedness on mean estimates for any of the parameters (all t's < 1). However, the effect on τ was numerically largest (7 ms). As in Experiment 1, there were not enough trials (i.e., fewer than the recommended 40 trials per condition for most subjects) to fit ex-Gaussian distributions for SFD.

Observed and predicted Vincentiles are plotted in Figure 6 following the same procedure as in the previous experiment and again showed a very good fit. Inspection of the priming effect across the Vincentiles indicates that the relatedness effect increased for the slower Vincentiles, an impression that is confirmed by significant linear interaction between relatedness and Vincentile after excluding the noisy tenth Vincentile, F(1,31) = 5.4, p < .05. As in Experiment 1, the priming effect is not due to a difference in the number of multipleas compared to single-fixation trials in the related and unrelated conditions, as shown in Figure 7. Vincentile analyses of first-fixation duration and single-fixation duration are not reported because these measures did not show significant main effects of relatedness on mean reaction times.

⁵The effect of association assessed in the same regression model remained significant, with shorter gaze durations on the middle word for related pairs, B's: t(31) = -2.82, p < .01, betas: t(31) = -3.83, p < .001.

⁶There was a marginal effect of association on response times after reading the final word, so that button press RTs were faster when the triplet contained a related pair of words in the initial and middle position compared to an unrelated pair, although this effect did not reach significance by items, $t_1(31) = 1.86$, p = .07; $t_2(95) = 1.59$, p = .12 and assessment of individual regression slopes controlling for practice effects, frequency of the final word and gaze duration on the preceding word did not confirm this result B's: t(31) = -1.00, p = .33, betas: t(31) = -1.39, p = .17.

Discussion

Gaze durations in Experiment 2 were reliably shorter than the ELP's manual LDs as well as ocular LDs in Experiment 1. This reduction in reading times likely reflects the separation of response selection from word recognition processes, so that gaze durations in Experiment 2 reflect a mixture of encoding and decision-related processes (Hoedemaker & Gordon, 2014). Due to the lack of an explicit, task-based criterion for moving the eyes in the cumulative LDT, only indirect evidence can be used to separate the contributions to gaze durations of encoding- and decision-based processes. In Experiment 1, frequency and semantic spillover effects provided evidence for word-by-word criterion adjustments. In contrast, Experiment 2 showed a notably smaller frequency effect in the opposite direction, thus not providing any evidence for decision-related criterion adjustment. This lack of evidence supports the notion that gaze durations in Experiment 1. However, it must be kept in mind that Experiment 2 did not yield meaningful eye movement data for the final world. As a result, it was not possible to measure spillover of semantic relatedness, and frequency spillover could only be measured on the middle word.

We observed reliable semantic priming on reading times as measured by gaze duration, although the effect was numerically smaller than in the ocular LDT, and marginal (single-fixation duration) or absent (first-fixation duration) in the means analysis of other first-pass eye movement measures. Ex-Gaussian distribution fits for gaze duration revealed a concentration of semantic priming in estimates of τ , so that semantic priming was more pronounced for slow compared to fast responses. Although the effect did not quite reach significance at the .05 level, the significant relatedness by Vincentile interaction confirmed that the magnitude of the relatedness increased across Vincentiles. Semantic relatedness did not significantly affect μ or σ estimates in the cumulative LDT. In contrast to the *immediate* ocular LDT in Experiment 1, the cumulative nature of the task allowed participants to delay final decisions about lexicality until after the eyes had moved past the target word region unless target resolution was especially difficult, resulting in the marginal τ -based effect. This may explain why priming was weaker in the current experiment than in Experiment 1, as the bulk of the LD-related processes likely took place *after* the eyes had left the target word regions, thus not contributing to the observed patterns of gaze durations.

General Discussion

This paper presents the results of two lexical-decision experiments in which participants indicated their responses using forward saccades. Even though the ocular response times were much faster than those typically found for manual LDTs, semantic priming was observed in both the immediate (Experiment 1) and cumulative (Experiment 2) response conditions. Consistent with previous findings in manual LDT, response times in the immediate LDT suggested that participants adjusted their LD response criteria on a word-by-word basis, as indicated by spillover effects of both frequency and semantic relatedness. Ex-Gaussian distribution fits revealed an effect of semantic relatedness in estimates of τ but not μ for both tasks. The semantic priming effect was larger in the immediate than in the cumulative ocular LDT, but concentrated similarly in estimates of τ . Figure 8 provides a

direct comparison of Experiment 1 and 2 by plotting the priming effect as a function of mean target gaze duration in the unrelated condition. Although it is important to keep in mind that these data were obtained in two separate experiments with different participants, the plot suggests that differences in the magnitude of priming across the gaze distributions in Experiment 1 and 2 cannot be attributed solely to differences in baseline word recognition time. Even for overlapping portions of the ocular RT distributions, the observed priming effect in the immediate LDT is larger than in the cumulative LDT and increases more rapidly across the distribution. Taken together, these findings illustrate the importance of understanding how response mode and task demands affect word recognition processes across different types of tasks.

While there is no necessary mapping between ex-Gaussian parameters and cognitive processes (Balota & Yap, 2011; Matzke & Wagenmakers, 2009), previous studies of word recognition using ex-Gaussian fits have interpreted τ -based effects as showing greater influence of the independent variable in cases where processing is more effortful, while interpreting changes in μ as reflecting encoding-based mechanisms of word recognition. Yap, Balota, Cortese and Watson (2006) found that the effect of nonword type on LD response latencies was marginal on μ but highly significant on τ , consistent with the idea that the type of nonword used in an LDT more strongly affects decision processes than lexical encoding. Similarly, Yap, Balota and colleagues have shown that manual LDs for degraded targets show effects of semantic priming on both μ and τ , and argued that this pattern reflects a systematic sensitivity to the utility of the prime information, which is more heavily recruited in cases where target resolution is difficult and therefore slower (Balota et al., 2008; Yap et al., 2012).

Semantic priming in standard manual LDT has shown consistent effects on μ but not τ , a pattern which has been interpreted as indicating that priming results primarily from a headstart or pre-activation process. The observation here of a t-based priming effect points to an alternative priming mechanism, at least for ocular LDs. The concentration of the priming effect in the slower tail of the ocular LD distribution suggests that participants were able to flexibly recruit prime information when target resolution was difficult. Although there is no direct evidence that slower trials were associated with more difficult LDs, this interpretation is consistent with previous interpretations of τ -based effects on measures of word recognition as reflecting increased effort (Balota et al., 2008; White & Staub, 2011; Yap et al., 2012) or a disruption of processing (Staub & Benatar, 2013). In addition, several empirical observations support the notion that the amount of required effort is particularly related to the difficulty of the lexicality decision. First, the immediate LDT in Experiment 1 provides evidence that the ocular response times reflect behavior directly related to the specific goals of the lexical decision task. In particular, the semantic and frequency spillover effects show that criteria for the lexical-decision judgment are to some degree influenced by the previous word. Second, the semantic priming effect was substantially weakened under conditions in which the response measure did not directly indicate the task decision for the trial. Finally, there is some evidence that simply increasing the duration of an LD response without manipulating LD effort does not interact with stimulus-based effects. Lupker & Pexman (2010) showed that slowing LDs by making the LD more difficult by using more word-like nonwords resulted in a larger effect of target frequency, while an equal amount of

Page 20

slowing due to a manipulation unrelated to LD difficulty (the introduction of a taskswitching component) did not interact with the effect of frequency. While we have not investigated directly whether a similar dissociation exists for the effect of semantic relatedness, these results provide further support that trial duration on the ocular LD may be related to LD difficulty.

Some differences between conventional manual LDT and the ocular LDT should be considered. First, primes and targets in manual LDTs are typically presented sequentially in time at the same location on the display. In the ocular LDT tasks used here they appeared at different locations, and semantic priming required integration of information across saccades. Observation of semantic priming in these ocular LDT tasks shows that such integration does take place, and no theoretical rationale is apparent for why such integration would cause priming across saccades to be decision-based or post-lexical while being encoding-based when the target replaces the prime in the same location. Moreover, if semantic priming were location-based then the fast-priming method (Sereno & Rayner, 1992) would yield robust semantic priming since the prime and target word appear in the same physical location without intervening saccades. Second, manual LDTs typically present the primes for a fixed amount of time whereas in our experiments prime duration was determined by the participant. Although resulting prime presentation durations were longer than the 150-250 ms range used in many (but not all) manual LD studies, this procedure more closely resembles a continuous LDT (e.g., McKoon & Ratcliff, 1979; Shelton & Martin, 1992), which is argued to be less prone to effects of task-based strategies (McNamara & Altarriba, 1988; Hutchison, 2003).

The argument that semantic priming during LDT is affected by task-related processing may appear to conflict with findings of semantic priming when primes are masked (e.g., Perea & Gotor, 1997; Perea & Lupker, 2003; Sereno, 1991). However, while masked priming LDT may reduce the possibility for conscious strategic processes to affect behavior, the task itself still requires a meta-linguistic judgment of lexical status. Notwithstanding the brief, masked presentation of the prime, target processing times do not necessarily differ from those observed under non-masked priming conditions, and as such are typically much longer than those observed in the ocular LDT. Consequently, it is likely that even under masked conditions prime information may be flexibly recruited in cases where target resolution is especially difficult. For example, Balota et al. (2008) found a larger semantic priming effect with masked primes for degraded compared to visually intact targets, suggesting that participants increased their reliance on prime information when target resolution was difficult, even though they were not consciously aware of the primes. Moreover, masked priming with visually intact targets was reflected primarily by µ, but masked priming with degraded targets was mediated by effects in both μ and τ . These findings further support the notion that τ -based priming effects reflect an adaptive recruitment of prime information in cases where target resolution is difficult, even under masked priming conditions.

Differences in the response-mapping mechanism between ocular and manual LDs may provide an explanation for the discrepant patterns of priming on ex-Gaussian parameters. All models of eye movements during sentence reading recognize the importance of oculomotor and lexical factors, but differ in the extent to which lexical factors are considered to

influence when and where the eyes move. Oculomotor models (e.g., McConkie, Kerr, Reddix, & Zola, 1988; O'Regan, 1990; Yang & McConkie, 2001) assume that saccades are generated at a relatively regular rate and minimally influenced by lexical processing. Such models are not directly applicable to the ocular LDT, as a process that initiated saccades independently of lexical processing would result in a large number of errors for nonwords. While the error rate in the ocular LDT was higher for nonwords than for words, a similar pattern was observed in the ELP (Balota et al., 2007), suggesting that a bias to respond 'word' can arise from processes that are not related to eye movement control. Oculomotor factors may have led to short fixations in some cases, but cannot explain the pattern of results as a whole. Models that assign a larger role to cognitive processes, such as EZ Reader (Reichle, Pollatsek, Fisher, & Rayner, 1998; Pollatsek, Reichle & Rayner, 2006) posit a tight integration between word recognition and eye movement control. According to EZ Reader, saccade programming is initiated upon the completion of the first stage of lexical programming known as the 'familiarity check' or L1. Saccadic programming consists of two stages, an initial labile stage where the saccade can be cancelled and redirected followed by a shorter, non-labile stage during which the saccade cannot be cancelled. Mean L1 processing is estimated at 122 ms (Pollatsek et al., 2006), and its duration is a function of word frequency and contextual predictability. Completion of the familiarity check signals that word recognition is imminent, but actual word identification (stage L2) continues while the saccade to the next target is being programmed. The nature of the L1 familiarity check is not completely established, but recent findings on word skipping during reading (Choi & Gordon, 2013; 2014) indicate that it is very sensitive to the lexical status of the letter string being processed. Thus, this L1 familiarity check may be sufficient to accurately perform the ocular LDT task for most words.

It should be kept in mind that EZ Reader was developed to account for eye movement behavior during sentence reading as opposed to isolated word recognition tasks, and the above account represents one of several alternative hypotheses for the discrepant distributional patterns of priming between manual and ocular LDT. However, most cognitive models of eye movements during reading allot very little time between the completion of word recognition and the execution of a forward saccade to the next word. In other words, visual word recognition and eye movements are thought to be coordinated in such a way that there is very little 'waiting time' during which the eyes are fixated on a target word that has already been sufficiently encoded. This tight connection between lexical processing and response programming may allow for subtle variations in word recognition time to result in observable interactions with the semantic priming effect. In contrast, the comparatively small amount of experience that participants have in making manual responses to visual words could be a source of more slack in the connection between basic word recognition and response execution, so that subtle differences in the duration of initial stages of word recognition are less likely to result in observable interactions between semantic priming and trial duration.

Importantly, the observation of task-related processing effects in the (ocular) LDT does not necessarily depend on consciously adopted strategies. A considerable body of research demonstrates that semantic priming occurs even when the LD paradigm is implemented in

ways that prevent strategic processing (Fischler, 1977; McNamara, 2005; Neely, 1991; Shelton & Martin, 1992) and in paradigms that do not require an overt binary decision (Forster, 1981; Perea & Gotor, 1997; Neely, 1991). Moreover, the possibility for conscious strategic processes to affect performance on the LDT is substantially reduced in the ocular LDT due to its very short baseline response times. Instead, the LDT likely induces a particular *task set* causing greater sensitivity to information that may aid performance. Furthermore, these findings do not rule out that some portion of the semantic priming effect in LDT results from an encoding-based, pre-activation process. This interpretation would certainly be more in line with evidence that semantic priming *can* occur during sentence reading (Camblin et al., 2007), as well as evidence that robust effects of priming in speeded pronunciation (Forster, 1981; Perea & Gotor, 1997; Neely, 1991). Indeed, a recent diffusion model analysis by Gomez, Perea & Ratcliff (2013) showed a small semantic priming effect on estimates of non-decision time (Terr) which is interpreted to reflect encoding based processes. In sum, the results of the current study cannot be claimed to speak to the nature and origin of semantic priming effects across all elements of cognition. Rather, the ocular LDT provides a step in the exploration of how differences in response mode and task demands influence word recognition across contexts, and illustrates the importance of considering these factors when interpreting results from different types of tasks.

First-pass eye-movement measures during normal text reading are generally considered especially sensitive to processes of lexical encoding. This may render them less sensitive to goal-driven, effortful processing that has been found to affect τ . For example, even though isolated word recognition studies have consistently found effects of visual quality on both µ and t (e.g., Plourde & Besner, 1997; Yap & Balota, 2007), eye tracking during reading has shown visual quality effects on μ but not τ (White and Staub, 2011) for distributions of firstpass reading times. Similarly, effects on μ but not τ were found for word predictability (Staub, 2011; Sheridan & Reingold, 2012). In contrast, word frequency has been observed to affect estimates of τ in eye tracking measures as it does during manual LDT, possibly reflecting more effortful processing of low-frequency words (Staub et al., 2010; Reingold, et al., 2012). The possibility for parafoveal preview during sentence reading may allow for some processing difficulty to be resolved before the eyes fixate a target word, rendering some effects more likely to appear as a head start reflected in μ (e.g., Reingold et al., 2012). According to White and Staub, t-based effects on measures of eye movements during sentence reading may be elusive precisely because they reflect the controlled, attentiondemanding processes required for successful performance on isolated word recognition tasks. Due to its highly practiced nature, eve-movement control during sentence reading does not rely on these processes as heavily, so τ is less prominent in distributions of gaze duration and less sensitive to experimental manipulation.

Alternatively, first-pass reading measures may be less likely to show τ -based effects due to the freedom of the eyes to move about the text. During natural reading, more effortful processing of a particular word is expressed not only through greater first-pass reading times, but also a greater number of regressive saccades, longer regression-path durations and more second-pass reading, especially in cases where the difficulty is semantic or related to discourse integration (Rayner, 1998). This may dilute the observation of semantic effects

that are τ -dependent on first-pass measures of sentence reading; such dilution does not occur during isolated word-recognition tasks when all measurable effects are concentrated within a single measure of response time.

Conclusion

Effects of lexical and semantic variables on word recognition must be considered in conjunction with both task goals and response mode used to measure word recognition. Eye tracking during sentence reading provides data on a highly practiced behavior in a functionally important task. However, due to the lack of a direct link between eye movements and task goals, interpreting eye movements in relation to specific levels of word recognition is model dependent. Ocular isolated word recognition tasks, such as the ocular LDT, provide experimental control over task goals while allowing the eyes to move in a way that resembles regular reading. Nonetheless, as the goals of the lexical decision task differ from those of word recognition during sentence reading, effects related to task-based processing cannot be expected to affect both measures in a similar manner.

Acknowledgments

This research was support by R01 HD060440-06A2 to PCG from NICHD. We thank Kristine Chen, Rachael Jones, Matt Lowder, Mariah Moore and members of the Language Cognition Brain group at UNC Chapel Hill for help with this project.

References

- Altarriba J, Kambe G, Pollatsek A, Rayner K. Semantic codes are not used in integrating information across eye fixations in reading: Evidence from fluent Spanish-English bilinguals. Perception & Psychophysics. 2001; 63:875–890. [PubMed: 11521853]
- Anderson JR. A spreading activation theory of memory. Journal of Verbal Learning and Verbal Behavior. 1983; 22(3):261–295.
- Balota DA. Automatic semantic activation and episodic memory encoding. Journal of Verbal Learning and Verbal Behavior. 1983; 22(1):88–104.
- Balota DA, Chumbley JI. Are lexical decisions a good measure of lexical access? the role of word frequency in the neglected decision stage. Journal of Experimental Psychology: Human Perception and Performance. 1984; 10(3):340. [PubMed: 6242411]
- Balota DA, Lorch RF. Depth of automatic spreading activation: Mediated priming effects in pronunciation but not in lexical decision. Journal of Experimental Psychology: Learning, Memory, and Cognition. 1986; 12(3):336.
- Balota DA, Yap MJ. Moving beyond the mean in studies of mental chronometry the power of response time distributional analyses. Current Directions in Psychological Science. 2011; 20(3):160–166.
- Balota DA, Yap MJ, Cortese MJ, Watson JM. Beyond mean response latency: Response time distributional analyses of semantic priming. Journal of Memory and Language. 2008; 59:495–523.
- Balota DA, Yap MJ, Hutchison KA, Cortese MJ, Kessler B, Loftis B, et al. The english lexicon project. Behavior Research Methods. 2007; 39(3):445–459. [PubMed: 17958156]
- Bentin S, Kutas M, Hillyard SA. Electrophysiological evidence for task effects on semantic priming in auditory word processing. Psychophysiology. 1993; 30(2):161–169. [PubMed: 8434079]
- Boudewyn MA, Gordon PC, Long D, Polse L, Swaab TY. Does discourse congruence influence spoken language comprehension before lexical association? Evidence from event-related potentials. Language and Cognitive Processes. 2012; 27(5):698–733. [PubMed: 23002319]
- Brysbaert M. Arabic number reading: On the nature of the numerical scale and the origin of phonological recoding. Journal of Experimental Psychology: General. 1995; 124(4):434.

- Brysbaert M, Keuleers E, Mandera P, Stevens M. Woordenkennis van Nederlanders en Vlamingen anno 2013: Resultaten van het Groot Nationaal Onderzoek Taal. 2013 Report published on crr. ugent.be, retrieved on March 10, 2014.
- de Groot AMB. Primed Lexical Decision: Combined effects of the proportion of related prime-target pairs and the stimulus-onset asynchrony of prime and target. Quarterly Journal of Experimental Psychology. 1984; 36A:253–280.
- Camblin CC, Gordon PC, Swaab TY. The interplay of discourse congruence and lexical association during sentence processing: Evidence from ERPs and eye tracking. Journal of Memory and Language. 2007; 56(1):103–128. [PubMed: 17218992]
- Carroll P, Slowiaczek ML. Constraints on semantic priming in reading: A fixation time analysis. Memory & Cognition. 1986; 14(6):509–522. [PubMed: 3796288]
- Choi W, Gordon PC. Coordination of word recognition and oculomotor control during reading: The role of implicit lexical decisions. Journal of Experimental Psychology: Human Perception and Performance. 2013; 39:1032–1046. [PubMed: 23106372]
- Choi W, Gordon PC. Word skipping during sentence reading: Effects of lexicality on parafoveal processing. Attention, Perception & Psychophysics. 2014; 76:201–213.
- Collins AM, Loftus EF. A spreading-activation theory of semantic processing. Psychological Review. 1975; 82(6):407.
- Cousineau D, Brown S, Heathcote A. Fitting distributions using maximum likelihood: Methods and packages. Behavior Research Methods, Instruments, & Computers. 2004; 36(4):742–756.
- De Groot AM. Primed lexical decision: Combined effects of the proportion of related prime-target pairs and the stimulus-onset asynchrony of prime and target. The Quarterly Journal of Experimental Psychology. 1984; 36(2):253–280.
- Engbert R, Nuthmann A, Richter EM, Kliegl R. SWIFT: A dynamical model of saccade generation during reading. Psychological Review. 2005; 112(4):777. [PubMed: 16262468]
- Fischler I. Associative facilitation without expectancy in a lexical decision task. Journal of Experimental Psychology: Human Perception and Performance. 1977; 3:18–26.
- Forster K. Priming and the effects of sentence and lexical contexts on naming time: Evidence for autonomous lexical processing. The Quarterly Journal of Experimental Psychology. 1981; 33(4): 465–495.
- Glanzer M, Ehrenreich S. Structure and search of the internal lexicon. Journal of Verbal Learning and Verbal Behavior. 1979; 18(4):381–398.
- Gordon PC, Plummer P, Choi W. See before you jump: Full recognition of parafoveal words precedes skips during reading. Journal of Experimental Psychology: Learning, Memory and Cognition. 2013; 39:633–641.
- Grainger J, O'regan JK, Jacobs AM, Segui J. On the role of competing word units in visual word recognition: The neighborhood frequency effect. Perception & Psychophysics. 1989; 45(3):189– 195. [PubMed: 2710616]
- Heathcote A, Brown S, Mewhort D. Quantile maximum likelihood estimation of response time distributions. Psychonomic Bulletin & Review. 2002; 9(2):394–401. [PubMed: 12120806]
- Hoedemaker RS, Gordon PC. Embodied language comprehension: Encoding-based and goal-driven processes. Journal of Experimental Psychology: General. 2014; 143:914–929. [PubMed: 23527947]
- Hohenstein S, Laubrock J, Kliegl R. Semantic preview benefit ni eye movements during reading: a parafoveal fast-priming study. Journal of Experimental Psychology, Learning, Memory, and Cognition. 2010; 36(5):1150–1170.
- Hutchison KA. Is semantic priming due to association strength or featural overlap? A *micro*analytic review. Psychonomic Bulletin & Review. 2003; 10:785–813. [PubMed: 15000531]
- Hutchison KA. Attentional control and the relatedness proportion effect in semantic priming. Journal of Experimental Psychology: Learning, Memory and Cognition. 2007; 33(4):645–662.
- Hutchison KA, Balota DA, Cortese MJ, Watson JM. Predicting semantic priming at the item level. The Quarterly Journal of Experimental Psychology. 2008; 61(7):1036–1066. [PubMed: 17853227]
- Inhoff AW. Two stages of word processing during eye fixations in the reading of prose. Journal of Verbal Learning and Verbal Behavior. 1984; 23(5):612–624.

- Keefe DE, Neely JH. Semantic priming in the pronunciation task: The role of prospective primegenerated expectancies. Memory & Cognition. 1990; 18(3):289–298. [PubMed: 2355858]
- Keuleers E, Brysbaert M, New B. SUBTLEX-NL: A new measure for Dutch word frequency based on film subtitles. Behavior Research Methods. 2010; 42(3):643–650. [PubMed: 20805586]
- Lee HW, Rayner K, Pollatsek A. The time course of phonological, semantic, and orthographic coding in reading: Evidence from the fast-priming technique. Psychonomic Bulletin & Review. 1999; 6(4):624–634. [PubMed: 10682205]
- Lewis RL, Shvartsman M, Singh S. The adaptive nature of eye movements in linguistic tasks: How payoff and architecture shape speed-accuracy trade-offs. Topics in Cognitive Sciene. 2013; 5:581–610.
- Lupker SJ, Brown P, Colombo L. Strategic control in a naming task: Changing routes or changing deadlines? Journal of Experimental Psychology: Learning, Memory, and Cognition. 1997; 23(3): 570.
- Lupker SJ, Pexman PM. Making things difficult in lexical decision: The impact of pseudohomophones and transposed-letter nonwords on frequency and semantic priming effects. Journal of Experimental Psychology: Learning, Memory, and Cognition. 2010; 36(5):1267.
- Masson ME. A distributed memory model of semantic priming. Journal of Experimental Psychology: Learning, Memory, and Cognition. 1995; 21(1):3.
- Matzke D, Wagenmakers E. Psychological interpretation of the ex-gaussian and shifted wald parameters: A diffusion model analysis. Psychonomic Bulletin & Review. 2009; 16(5):798–817. [PubMed: 19815782]
- McConkie GW, Kerr PW, Reddix MD, Zola D. Eye movement control during reading: I. The location of initial eye fixations on words. Vision Research. 1988; 28:1107–18. [PubMed: 3257013]
- McNamara, TP. Semantic priming: Perspectives from memory and word recognition. New York, NY: Psychology Press; 2004.
- McNamara TP. Priming and constraints it places on theories of memory and retrieval. Psychological Review. 1992; 99(4):650.
- McNamara TP, Altarriba J. Depth of spreading activation revisited: Semantic mediated priming occurs in lexical decisions. Journal of Memory and Language. 1988; 27(5):545–559.
- McRae K, de Sa VR, Seidenberg MS. On the nature and scope of featural representations of word meaning. Journal of Experimental Psychology: General. 1997; 126(2):99. [PubMed: 9163932]
- Meng X, Rosenthal R, Rubin DB. Comparing correlated correlation coefficients. Psychological Bulletin. 1992; 111(1):172.
- Meyer DE, Schvaneveldt RW. Meaning, memory structure, and mental processes. Science. 1976; 192(4234):27–33. [PubMed: 1257753]
- Meyer DE, Schvaneveldt RW. Facilitation in recognizing pairs of words: Evidence of a dependence between retrieval operations. Journal of Experimental Psychology. 1971; 90(2):227. [PubMed: 5134329]
- Miles WR. Ocular dominance in human adults. Journal of General Psychology. 1930; 3:412-430.
- Morris RK. Lexical and message-level sentence context effects on fixation times in reading. Journal of Experimental Psychology: Learning, Memory, and Cognition. 1994; 20(1):92.
- Morris RK, Folk JR. Focus as a contextual priming mechanism in reading. Memory & Cognition. 1998; 26(6):1313–1322. [PubMed: 9847554]
- Neely JH. Semantic priming and retrieval from lexical memory: Roles of inhibitionless spreading activation and limited-capacity attention. Journal of Experimental Psychology: General. 1977; 106(3):226.
- Neely JH. Semantic priming effects in visual word recognition: A selective review of current findings and theories. Basic Processes in Reading: Visual Word Recognition. 1991; 11
- Nelson DL, McEvoy CL, Schreiber TA. The University of South Florida free association, rhyme, and word fragment norms. Behavior Research Methods, Instruments, & Computers. 2004; 36(3):402– 407.
- O'Regan, JK. Eye movements and reading. In: Kowler, E., editor. Eye movements and their role in visual and cognitive processes. Elsevier; 1990. p. 395-453.

- O'Regan, JK.; Lévy-Schoen, A. Eye movements strategy and tactics in word recognition and reading. In: Coltheart, M., editor. Attention and performance XII: The psychology of reading. Hove, UK: Lawrence Erlbaum Associates Ltd; 1987. p. 363-383.
- Perea M, Carreiras M. Sequential effects in the lexical decision task: The role of the item frequency of the previous trial. Quarterly Journal of Experimental Psychology Series a Human Experimental Psychology. 2003; 56(3):385–402.
- Perea M, Gotor A. Associative and semantic priming effects occur at very short stimulus-onset asynchronies in lexical decision and naming. Cognition. 1997; 62:223–240. [PubMed: 9141908]
- Perea M, Lupker SJ. Does *jugde* activate COURT? Transposed-letter similarity effects in masked associative priming. Memory and Cognition. 2003; 31:829–841. [PubMed: 14651292]
- Plaut DC, Booth JR. Individual and developmental differences in semantic priming: Empirical and computational support for a single-mechanism account of lexical processing. Psychological Review. 2000; 107(4):786. [PubMed: 11089407]
- Plourde CE, Besner D. On the locus of the word frequency effect in visual word recognition. Canadian Journal of Experimental Psychology/Revue Canadienne De Psychologie Expé Rimentale. 1997; 51(3):181.
- Pollatsek A, Juhasz BJ, Reichle ED, Machacek D, Rayner K. Immediate and delayed effects of word frequency and word length on eye movements in reading: A reversed delayed effect of word length. Journal of Experimental Psychology: Human Perception and Performance. 2008; 34(3): 726. [PubMed: 18505334]
- Rastle K, Harrington J, Coltheart M. 358,534 nonwords: The ARC nonword database. The Quarterly Journal of Experimental Psychology: Section A. 2002; 55(4):1339–1362.
- Ratcliff R. A theory of memory retrieval. Psychological Review. 1978; 85(2):59.
- Ratcliff R, McKoon G. A retrieval theory of priming in memory. Psychological Review. 1988; 95(3): 385. [PubMed: 3406246]
- Rayner K. The perceptual span and peripheral cues in reading. Cognitive Psychology. 1975; 7:65–81.
- Rayner K. Eye movements in reading and information processing: 20 years of research. Psychological Bulletin. 1998; 124(3):372. [PubMed: 9849112]
- Rayner K, Balota DA, Pollatsek A. Against parafoveal semantic preprocessing during eye fixations in reading. Canadian Journal of Psychology. 1986; 40:473–483. [PubMed: 3502884]
- Rayner K, Duffy SA. Lexical complexity and fixation times in reading: Effects of word frequency, verb complexity, and lexical ambiguity. Memory & Cognition. 1986; 14(3):191–201. [PubMed: 3736392]
- Rayner, K.; Pollatsek, A. The psychology of reading. Englewood Cliffs, NJ: Prentice Hall; 1989.
- Rayner K, Schotter ER. Semantic preview benefit in reading english: The effect of initial letter capitalization. Journal of Experimental Psychology: Human Perception and Performance. in press.
- Rayner K, Schotter ER, Drieghe D. Lack of semantic parafoveal preview benefit in reading revisited. Psychological Bullein and Review. in press.
- Reichle ED, Rayner K, Pollatsek A. The EZ reader model of eye-movement control in reading: Comparisons to other models. Behavioral and Brain Sciences. 2003; 26(4):445–476. [PubMed: 15067951]
- Reilly RG, Radach R. Some empirical tests of an interactive activation model of eye movement control in reading. Journal of Cognitive Systems Research. 2006; 7:34–55.
- Reingold EM, Reichle ED, Glaholt MG, Sheridan H. Direct lexical control of eye movements in reading: Evidence from a survival analysis of fixation durations. Cognitive Psychology. 2012; 65(2):177–206. [PubMed: 22542804]
- Roth HL, Lora AN, Heilman KM. Effects of monocular viewing and eye dominance on spatial attention. Brain. 2002; 125(9):2023–2035. [PubMed: 12183348]
- Rubenstein H, Garfield L, Millikan JA. Homographic entries in the internal lexicon. Journal of Verbal Learning and Verbal Behavior. 1970; 9:487–494.
- Rumelhart, DE.; McClelland, JL., editors. Parallel distributed processing: Explorations in the microstructure of cognition. Vol. 1. Cambridge, MA: MIT Press; 1986.

- Schilling HE, Rayner K, Chumbley JI. Comparing naming, lexical decision, and eye fixation times: Word frequency effects and individual differences. Memory & Cognition. 1998; 26(6):1270–1281. [PubMed: 9847550]
- Schotter ER. Synonyms provide semantic preview benefit in English. Journal of Memory and Language. 2013; 69:619–633.
- Schotter ER, Angele B, Rayner K. Parafoveal processing in reading. Attention, Perception & Psychophysics. 2012; 74(1):5–35.
- Schroyens W, Vitu F, Brysbaert M, D'Ydewalle G. Eye movements control during reading: Foveal load and parafoveal processing. The Quarterly Journal of Experimental Psychology. 1999; 52(4): 1021–1046. [PubMed: 10605397]
- Sereno JA. Graphemic, associative, and syntactic priming effects at a brief stimulus onset asynchrony in lexical decision and naming. Journal of Experimental Psychology: Learning, Memory and Cognition. 1991; 17:459–477.
- Sereno SC, Rayner K. Fast priming during eye fixations in reading. Journal of Experimental Psychology: Human Perception and Performance. 1992; 18(1):173–184. [PubMed: 1532187]
- Shelton JR, Martin RC. How semantic is automatic semantic priming? Journal of Experimental Psychology: Learning, Memory, and Cognition. 1992; 18(6):1191–1210.
- Sheridan H, Reingold EM. The time course of predictability effects in reading: Evidence from a survival analysis of fixation durations. Visual Cognition. 2012; 20(7):733–745.
- Staub A, Benatar A. Individual differences in fixation duration distributions in reading. Psychonomic Bulletin & Review. 2013; 20(6):1–8. [PubMed: 23090749]
- Staub A, White SJ, Drieghe D, Hollway EC, Rayner K. Distributional effects of word frequency on eye fixation durations. Journal of Experimental Psychology: Human Perception and Performance. 2010; 36(5):1280. [PubMed: 20873939]
- Stone GO, Van Orden GC. Strategic control of processing in word recognition. Journal of Experimental Psychology: Human Perception and Performance. 1993; 19:744–774. [PubMed: 8409857]
- Tabossi P. Sentential context and the interpretation of unambiguous words. The Quarterly Journal of Experimental Psychology. 1982; 34(1):79–90.
- Traxler MJ, Foss DJ, Seely RE, Kaup B, Morris RK. Priming in sentence processing: Intralexical spreading activation, schemas, and situation models. Journal of Psycholinguistic Research. 2000; 29(6):581–595. [PubMed: 11196064]
- Vitu, F.; O'Regan, JK. A challenge to current theories of eye movements in reading. In: Findlay, JM.; Walker, R.; Kentridge, RW., editors. Eye movement research: Mechanisms, processes and applications. Amsterdam: North-Holland: 1995. p. 381-392.
- White SJ, Staub A. The distribution of fixation durations during reading: Effects of stimulus quality. Journal of Experimental Psychology: Human Perception and Performance. 2012; 38(3):603. [PubMed: 21910560]
- Yang SN, McConkie GW. Eye movements during reading: a theory of saccade initiation times. Vision Research. 2001; 41:3567–3585. [PubMed: 11718796]
- Yap MJ, Balota DA, Cortese MJ, Watson JM. Single-versus dual-process models of lexical decision performance: Insights from response time distributional analysis. Journal of Experimental Psychology: Human Perception and Performance. 2006; 32(6):1324. [PubMed: 17154775]
- Yap MJ, Balota DA, Tan SE. Additive and interactive effects in semantic priming: Isolating lexical and decision processes in the lexical decision task. Journal of Experimental Psychology: Learning, Memory, and Cognition. 2013; 39(1):140.
- Yap MJ, Tse CS, Balota DA. Individual differences in the joint effects of semantic priming and word frequency revealed by RT distributional analyses: The role of lexical integrity. Journal of Memory and Language. 2009; 61:303–325. [PubMed: 20161653]

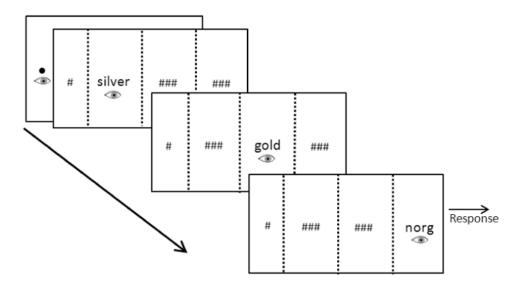


Figure 1.

Presentation of stimuli in the ocular LDT. Response time was measured as the gaze duration on each word. Nonwords are indicated via a speeded key press. On trials where the final letter string was also a word, participants were instructed to look at the bottom of the screen. A gaze-contingent display technique was used in which the words were masked except when the participant looked at them during their first reading pass from left to right. This eliminated preview and rereading of the first and middle word.

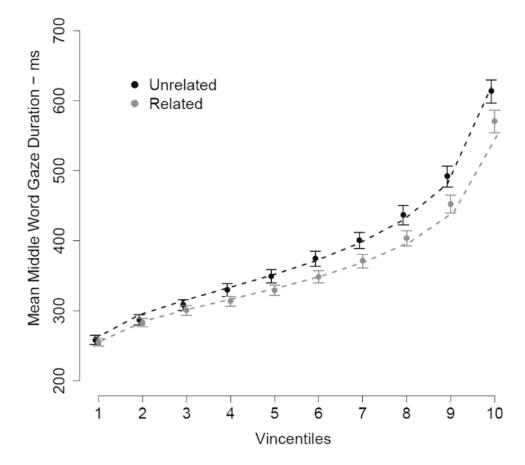


Figure 2.

Vincentile plot for mean gaze durations on the middle word in Experiment 1, when the target was preceded by a related or an unrelated prime. Error bars show the standard error of the mean and dashed lines represent predicted Vincentile means based on mean ex-Gaussian parameters.

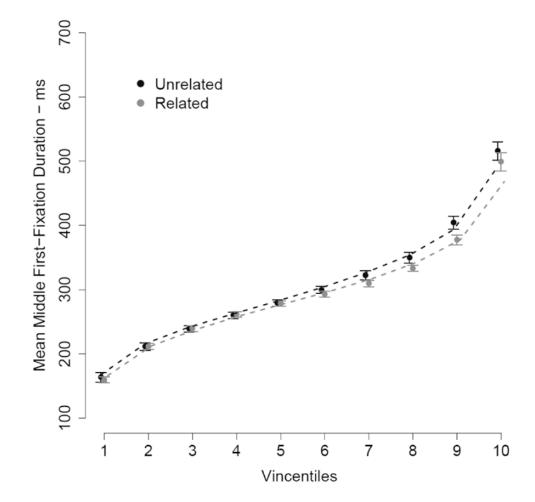


Figure 3.

Vincentile plot for mean first-fixation durations on the middle word in Experiment 1, when the target was preceded by a related or an unrelated prime. Error bars show the standard error of the mean and dashed lines represent predicted Vincentile means based on mean ex-Gaussian parameters.

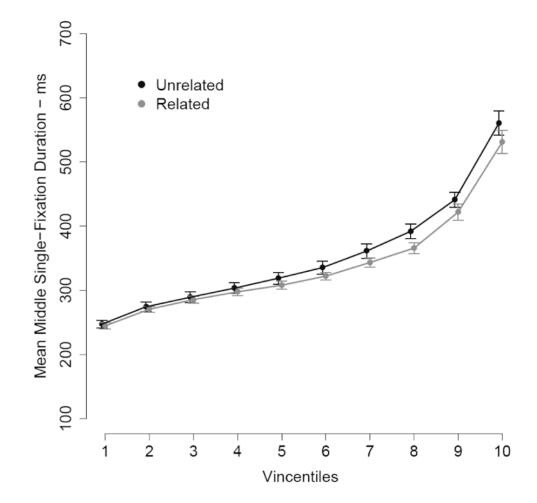


Figure 4.

Vincentile plot for mean single-fixation durations on the middle word in Experiment 1, when the target was preceded by a related or an unrelated prime. Error bars show the standard error of the mean. No ex-Gaussian model fits are depicted as there were not enough single-fixation trials to allow for a reliable ex-Gaussian distribution fit.

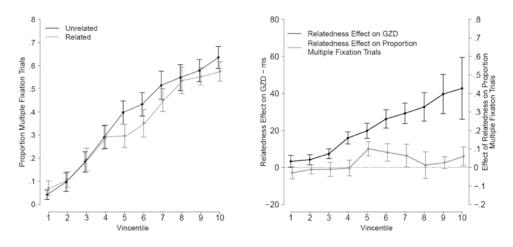


Figure 5.

Left panel: Vincentile plot for mean proportion of multiple fixation trials on the middle word in Experiment 1, when the target was preceded by a related or an unrelated prime. Error bars show the standard error of the mean. Right panel: Dual-axes plot of the effect of semantic relatedness on GZD as well as number of fixations across Vincentiles in Experiment 1. Error bars represent the standard error of the mean.

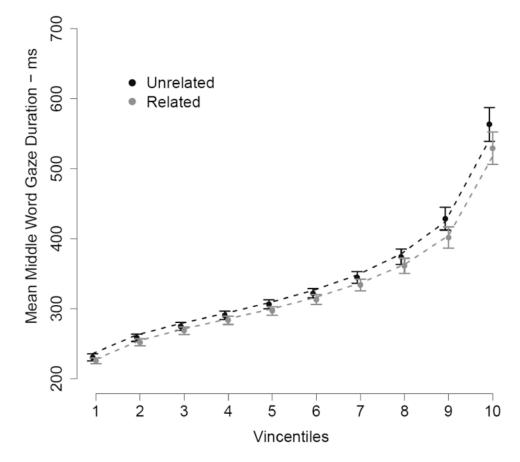


Figure 6.

Vincentile plot for mean gaze durations on the middle word in Experiment 2, when the target was preceded by a related or an unrelated prime. Error bars show the standard error of the mean and dashed lines represent predicted Vincentile means based on mean ex-Gaussian parameters.

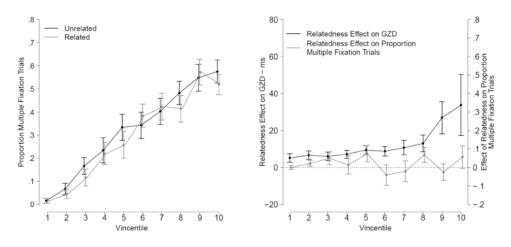


Figure 7.

Left panel: Vincentile plot for mean proportion of multiple fixation trials on the middle word in Experiment 2, when the target was preceded by a related or an unrelated prime. Error bars show the standard error of the mean. Right panel: Dual-axes plot of the effect of semantic relatedness on GZD as well as number of fixations across Vincentiles in Experiment 1. Error bars represent the standard error of the mean.

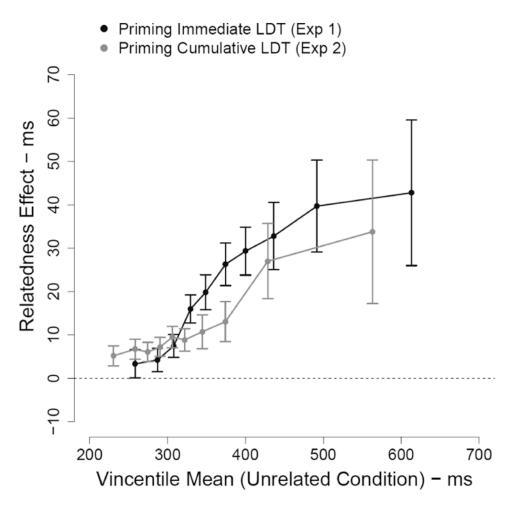


Figure 8.

Priming effect (unrelated-related) across both experiments for gaze duration on the middle word, plotted as a function of the Vincentile mean in the unrelated-prime condition. Error bars represent the standard error of the mean.

Summary of behavioral measures in Experiment 1. The table contains mean gaze durations (GZD), First-fixations durations (FFD), single-fixation durations (SFD), number of first-pass fixations, nonword manual reaction times (ms) and accuracy rates for each position in the triplet.

		Initial	Middle	Last
	Related pairs	431 (87)	361 (47)	461 (51)
Word GZD (sd)	Unrelated pairs	423 (99)	384 (57)	447 (66)
	Mean	427 (92)	372 (53)	454 (59)
	Related pairs	285 (50)	295 (22)	347 (44)
Word FFD (sd)	Unrelated pairs	275 (52)	304 (31)	357 (52)
	Mean	280 (51)	300 (27)	352 (48)
	Related pairs	382 (91)	339 (38)	447 (97)
Word SFD (sd)	Unrelated pairs	373 (89)	351 (52)	426 (59)
	Mean	377 (89)	345 (46)	437 (81)
	Related pairs	1.57 (.25)	1.35 (.20)	1.48 (.24)
Number of First-Pass Fixations on Words (sd)	Unrelated pairs	1.58 (.24)	1.38 (.18)	1.40 (.28)
	Mean	1.58 (.24)	1.37 (.19)	1.44 (.26)
	Related pairs	.98 (.03)	.99 (.02)	.97 (.07)
Word Accuracy (sd)	Unrelated pairs	.98 (.03)	.98 (.05)	.95 (.09)
	Mean	.98 (.03)	.99 (.04)	.96 (.07)
Nonword manual RT (sd)		733 (193)	677 (165)	654 (151)
Nonword Accuracy (sd)		.79 (.16)	.81 (.09)	.86 (.09)

Mean ex-Gaussian parameter estimates for distribution of gaze durations and first fixation durations on the middle (target) word in Experiment 1.

Hoedemaker and Gordon

		GZD			FFD	
	'n	α	ĩ	'n	α	1
Related	280 (51)	30 (19)	81 (26)	232 (35)	58 (23)	62 (34)
Unrelated	285 (44)	35 (23)	99 (27)	230 (35)	58 (25)	73 (41)
Difference	5	5	17	-2	0	11

Summary of behavioral measures in Experiment 2. The table shows mean gaze durations (GZD), first-fixation durations (FFD), single-fixation durations (SFD) and number of first-pass fixations on words in the initial and middle position, and manual reaction times on the final position for critical trials.

		Initial	Middle	Last
	Related pairs	331 (65)	325 (47)	-
Word GZD (sd)	Unrelated pairs	334 (62)	339 (48)	-
	Mean	333 (63)	332 (48)	-
	Related pairs	239 (34)	271 (30)	-
Word FFD (sd)	Unrelated pairs	243 (35)	277 (34)	-
	Mean	241 (34)	274 (32)	-
	Related pairs	294 (60)	305 (43)	-
Word SFD (sd)	Unrelated pairs	299 (61)	312 (42)	-
	Mean	297 (60)	308 (42)	-
	Related pairs	1.45 (.20)	1.31 (.18)	-
Number of First-Pass Fixations on Words (sd)	Unrelated pairs	1.46 (.21)	1.33 (.20)	-
	Mean	1.45 (.20)	1.32 (.19)	-
	Related pairs	-	-	1217 (235)
Manual Key-Press RT	Unrelated pairs	-	-	1252 (197)
	Mean	-	-	1235 (216)

Mean ex-Gaussian parameter estimates for distribution of gaze durations and first-fixation durations on the middle (target) word in Experiment 2.

Hoedemaker and Gordon

		GZD			FFD	
	'n	۵	1	'n	α	1
Related	248 (27)	27 (12)	78 (37)	215 (34)	47 (19)	56 (41)
Unrelated	252 (26)	26 (15)	87 (40)	213 (35)	50 (20)	63 (41)
Difference	4	-1	6	-2	3	L